

V-FloFan



Multifan V-FloFan

Vertical circulation for a uniform mix of horizontal air layers

The Multifan V-FloFan has been specifically developed for 'Next Generation Growing' (NGG) in the horticultural sector, which aims to create a uniform climate and to generate an air movement layer between the plants as efficiently as possible. The V-FloFan succeeds in these goals by blowing down the warm air from the ridge of a greenhouse or building, helping you save on heating costs. In addition, a constant low airspeed is created close to the ground. This not only improves the greenhouse climate but also helps to improve the living conditions of, for example, poultry.



Why choose this fan

- · Results in an active microclimate close to the ground
- · For a uniform indoor climate
- · Controls the humidity level
- · Reduces the energy costs through vertical airflow
- · Easy installation
- · Easy maintenance
- · Extremely durable fan: 3-year warranty



Features

- · Aerodynamic shaped conical outlet for optimal vertical airflow
- · Reflecting white color for optimal results in greenhouses
- · IP55 motor (water and dust resistant)
- · Low noise

Applications

Agricultural: PoultryHorticultural: Greenhouse

Options available

- · Mounting brackets for easy installation
- Power



Technical data single-phase





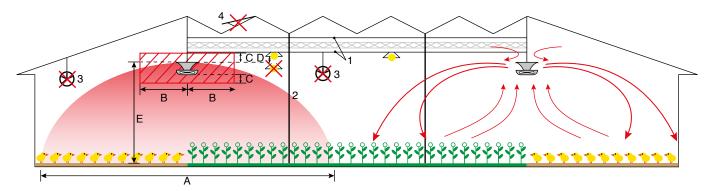
A .4.1 - I -	ø (inch)	Power supply			() DDM	D 440	1 (4)	O (-f)	cfm/watt	dB(A)	Control options
Article		~	V	Hz	(n) RPM	P _{in} (W)	I _{nom} (A)	Q _v (cfm)	@0SP	*	**
T6E40A2M81160	40	1~	230V	50Hz	950	165	1,0	2,970	18.0	45	E/T
T6E40K0M81160	40	1~	240V	60Hz	1,130	205	0,9	3,060	15.1	47	E/T
T6E40K1M81160	40	1~	120V	60Hz	1,140	215	2,0	3,060	14.4	47	E/T

Technical data three-phase

A.sti-l-	(i l-)	Power supply			(-) DDM	D 040	I _{nom} (A)		O (=f)	cfm/watt	dB(A)	Control options
Article	ø (inch)	~	V (Δ / Y)	Hz	(n) RPM	P _{in} (W)	Δ	Υ	Q _v (cfm)	@0SP	*	**
T6D40A0M81160	40	3~	230/400V	50Hz	955	155	0,9	0,5	2,970	19.2	45	Т
T6D40K2M81160	40	3~	240/420V	60Hz	1,135	190	0,8	0,45	3,060	16.2	47	Т
T6D40K3M81160	40	3~	265/460V	60Hz	1,145	200	0,9	0,5	3,120	15.7	48	Т

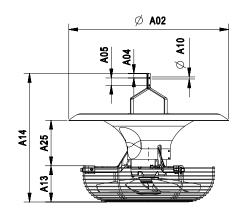
- Sound pressure level (LpA) at 23 feet distance from the center of the fan
- Transformer Voltage Control (T), Frequency Control (F), Electronic / Triac / Solid State Voltage Control (E)

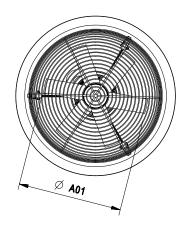
Installation guidelines



Α	+/- 60 feet	1	Screens
В	Minimum 6.5 feet	2	Pillar
С	Minimum 1.7 feet	3	Do not combine horizontal fans with the V-FloFan
D	> 0 feet	4	Other air flows can influence the effect of the V-FloFan
Е	We recommend a max. installation height of 3.5 feet for optimal results		

Dimensions (inch)





ø (inch)	A01	A02	A04	A05	A10	A13	A14	A25
16	16 1/2	25 1/2	3/4	1 3/16	5/16	5 3/4	21 1/4	7 1/4

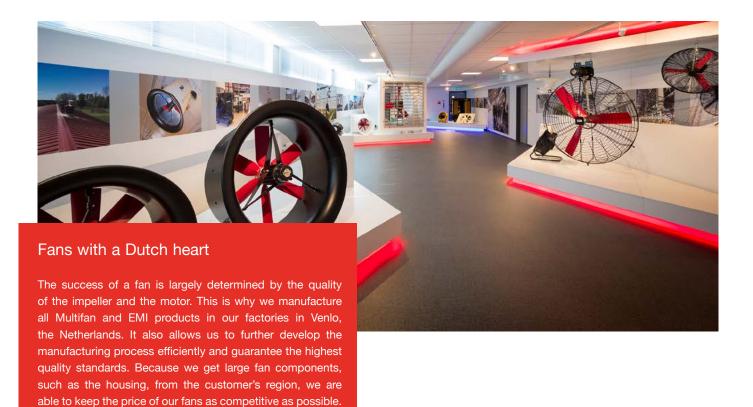




Service

As a family business, we believe it is important to build long-term relationships with our customers. That is why we attach great importance to our customers being helped quickly and effectively when a problem arises. The QR code on the back of the fan motor is an ideal tool for this. By scanning this QR code, you get insight into the most important fan specifications and a list of spare parts.

In addition, we offer many extras online to support you. This includes specific product information and our online product selector, in which you can select the right fan for your specific situation. You can always contact us via www.vostermans.com/contact with questions, or follow us through our social media channels to stay up to date with the latest news.



MONITROL

Phone: 450-641-4810 www.monitrol.com